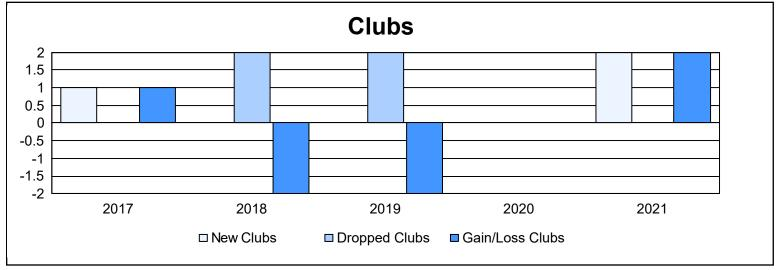
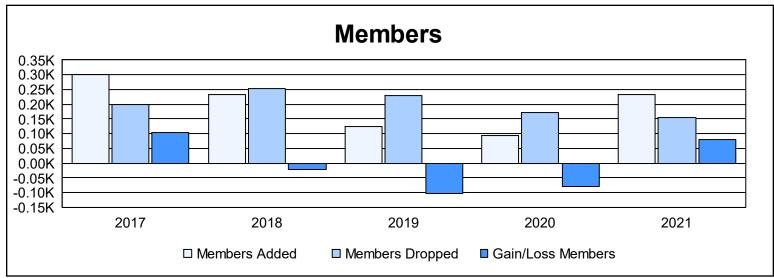
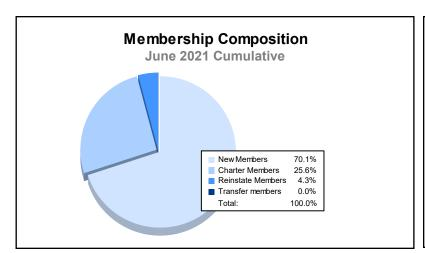
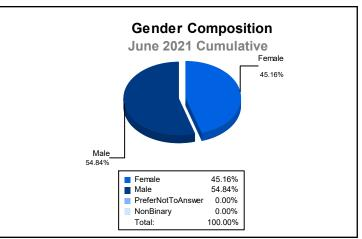
District LB 1 As of June 2021 Cumulative

Year	New Clubs	Dropped Clubs	Gain/ Loss Clubs	New Members	Charter Members	Reinstate Members	Transfer Members	Total Member Added	Total Members Dropped	Gain/ Loss Members
2016-2017	1	0	1	246	35	12	8	301	198	103
2017-2018	0	2	-2	227	0	5	2	234	254	-20
2018-2019	0	2	-2	100	0	21	4	125	229	-104
2019-2020	0	0	0	91	0	1	3	95	173	-78
2020-2021	2	0	2	164	60	10	0	234	155	79
Average	1	1	0	166	19	10	3	198	202	-4









MBR0065 Page 2 of 2 8/17/2021 9:40:53AM